Improved profitability with a gradual recovery in demand

Interim Report Q1 2021

Charles Héaulmé President and CEO

Thomas Geust CFO

Huhtamaki



Improved profitability with a gradual recovery in demand

- The gradual recovery in demand for food on-the-go products has continued. Strong continued demand for fiber packaging and retail tableware
- Significant tension in supply and price of raw materials – especially in polymers and recycled fiber
- Unfavorable currency exchange rate evolution
- Our transformation journey continues, with focus on improving our competitiveness, innovation and sustainability, for growth

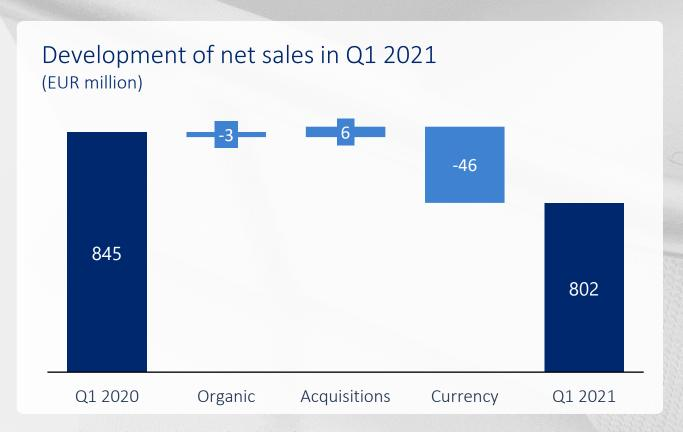


Business performance



Huhtamaki

Flat organic growth impacted by negative currency impact



Net sales -5% in Q1 2021

- Comparable net sales flat (4% in emerging markets)
- 1% growth from acquisitions
- 5% negative currency impact

Comparable net sales growth is growth excluding foreign currency changes, acquisitions, divestments and ancillary businesses. Acquisitions calculated for 12 first months from closing.



Gradual recovery for food on-the-go, slow progress in Flexible Packaging

Comparable growth	Q1 20	Q2 20	Q3 20	Q4 20	Q1 21	2020	Long-term ambitions
Foodservice E-A-O	-4%	-28%	-1%	-7%	-2%	-10%	5-7%
North America	9%	-5%	4%	-2%	-2%	1%	3-5%
Flexible Packaging	2%	2%	1%	0%	0%	1%	6-8%
Fiber Packaging	9%	10%	7%	8%	4%	9%	3-5%
Group	3%	-8%	2%	-2%	-0%	-2%	5+%

- COVID-19 continued to affect foodservice business globally, however demand is gradually improving
- North America sales growth impacted by the relative comparison to a very strong Q1 2020
- Slow progress in Flexible Packaging organic growth
- Solid growth in fiber even in comparison to a very strong Q1 last year

Comparable net sales growth is growth excluding foreign currency changes, acquisitions, divestments and ancillary businesses.



Strong adjusted EBIT adding to the progress made in previous quarters

MEUR	Q1 21	Q1 20	Change	2020
Net sales	801.9	844.6	-5%	3,301.8
Adjusted EBIT ¹	77.0	73.6	5%	302.1
Margin	9.6%	8.7%		9.1%
Adjusted EPS, EUR ²	0.49	0.46	7%	1.95
Capital expenditure	33.0	39.4	-16%	223.5

- Net sales decreased due to FX impact gradually improving sales not enough to offset
- Adjusted EBIT improved following favorable sales mix and continued focus on operational efficiency
- Increase in adjusted EPS following improvement in earnings
- Significant decrease in capex, mostly timing-related



¹⁾ Excluding IAC of EUR -5.3 million in Q1 2021 (EUR 8.9 million) and -36.8 million in 2020.

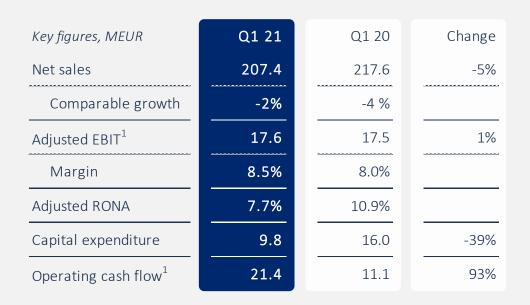
²⁾ Excluding IAC of EUR -4.1 million in Q1 2021 (EUR 6.9 million) and -26.2 million in 2020.

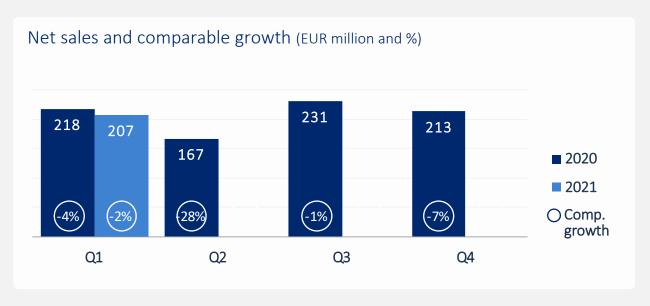
Business segment review



Huhtamaki

Foodservice EAO: Gradual recovery in demand





- COVID-19 continued to have a negative impact on demand demand improved gradually
- The segment's adjusted EBIT remained at the previous year's level despite lower sales
- Encouraging signs on the back of the transformation



¹⁾ Excluding IAC of EUR -4.2 million in Q1 2021 (EUR -1.6 million).

Acquisition of Jiangsu Hihio-Art Packaging Co. Ltd in China

Jiangsu Hihio-Art Packaging Co. Ltd.

(announced on April 21, 2021)

- A leading manufacturer of paper bags, wraps and folding carton packaging in China
- Manufacturing unit in Xuzhou city, Jiangsu
- Currently serves international quick-service restaurants (QSR) as well as national bakery chains
- Strengthens Huhtamaki's position as the leading foodservice packaging provider in Asia and expands product portfolio in China

Net sales

Approximately EUR 20 million

Employees

Approximately 200

Debt free purchase price

EUR 27 million

Expected completion of acquisition

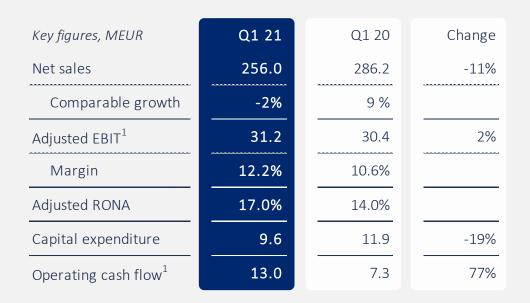
End of Q3 2021

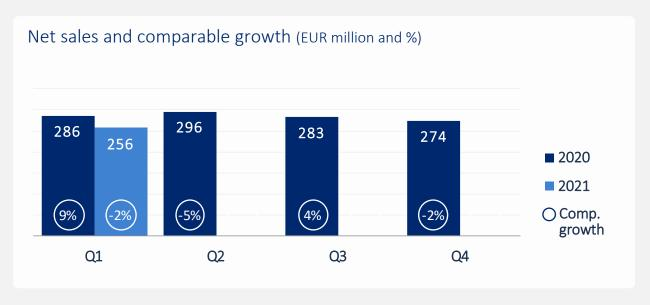
Reporting segment

Part of the Foodservice Europe-Asia-Oceania segment



North America: Continued strong performance



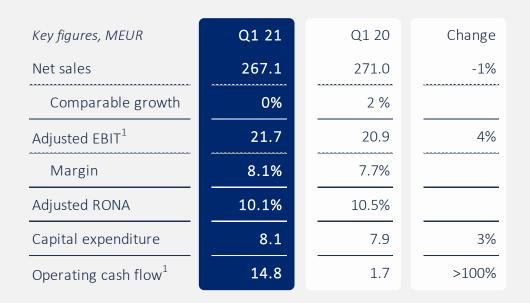


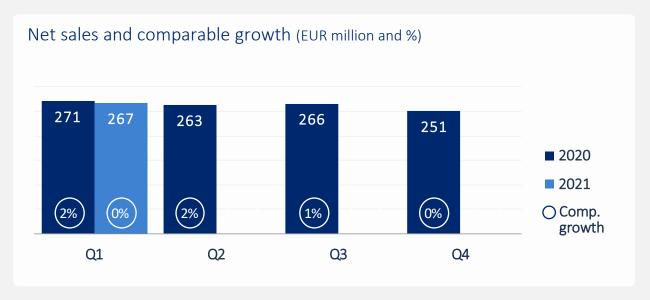
- Sales growth impacted by the relative comparison to a very strong Q1 2020
- Demand for foodservice packaging still impacted by COVID-19, continued strong demand for retail tableware
- Earnings improved as a result of operational performance and favorable sales mix



¹⁾ Excluding IAC of EUR 0.0 million in Q1 2021 (EUR -3.4 million).

Flexible Packaging: Slow progress in organic growth



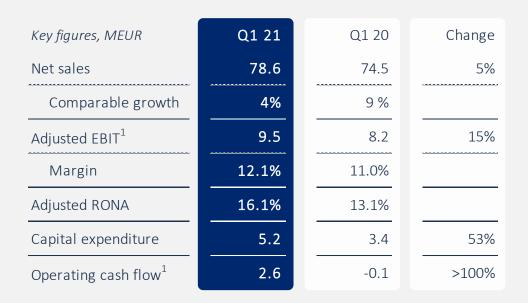


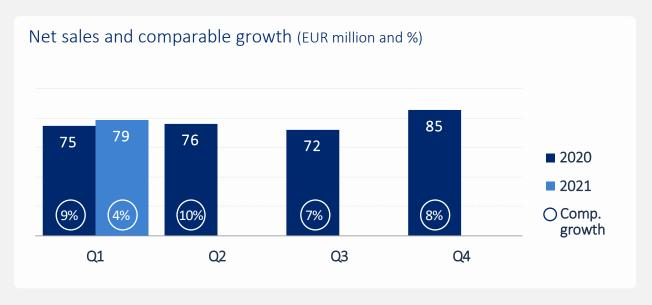
- Slow progress particularly linked to varying levels of demand across geographies
- Growth was strongest in Southeast Asia restrictions and lockdowns impacted sales negatively in the United Arab Emirates
- Earnings growth was driven mainly by improved operational efficiency and partially offset by higher raw material prices



¹⁾ Excluding IAC of EUR -1.1 million in Q1 2021 (EUR -4.7 million).

Fiber Packaging: Continued strong demand and performance





- Continued strong demand for fiber-based packaging
- Net sales growth was strong, especially in Eastern Europe, driven by volume and pricing actions
- Earnings improvement driven by volume growth and pricing actions implemented earlier



¹⁾ Excluding IAC of EUR 0.0 million in Q1 2021 (EUR -0.7 million).

Financial review



Huhtamaki

Adjusted EBIT margin increased to 9.6%

MEUR	Q1 21	Q1 20	Change
Net sales	801.9	844.6	-5%
Adjusted EBITDA ¹	117.8	117.0	1%
Margin ¹	14.7%	13.9%	
Adjusted EBIT ²	77.0	73.6	5%
Margin ²	9.6%	8.7%	
EBIT	71.6	82.6	-13%
Net financial items	-8.4	-9.2	9%
Adjusted profit before taxes	68.6	64.4	6%
Adjusted income tax expense ³	-16.0	-14.5	-11%
Adjusted profit for the period ⁴	52.5	49.9	5%
Adjusted EPS, EUR ⁴	0.49	0.46	7%

²⁰²⁰ 3,301.8 473.1 14.3% 302.1 9.1% 265.3 -28.2 270.9 -60.9 209.9 1.95

- Lower net sales due to negative impact from COVID-19 on foodservice products
- Earnings improved following favorable sales mix and continued focus on operational efficiency
- Lower net financial items
- Tax rate 23%
- Adjusted EPS increased 7%



¹⁾ Excluding IAC of EUR -3.0 million in Q1 2021 (EUR 13.1 million) and EUR -8.6 million in 2020.

²⁾ Excluding IAC of EUR -5.3 million in Q1 2021 (EUR 8.9 million) and EUR -36.8 million in 2020.

³⁾ Excluding IAC of EUR 1.2 million in Q1 2021 (EUR -2.0 million) and EUR 7.6 million in 2020.

⁴⁾ Excluding IAC of EUR -4.1 million in Q1 2021 (EUR 6.9 million) and EUR -26.2 million in 2020.

Continued negative currency impact

Average Average rate		Change in average		Change in closing					
	Q1 2020	Q1 2021	rate	Q1 20	Q2 20	Q3 20	Q4 20	Q1 21	rate (YoY)
USD	1.10	1.21	-9%	1.10	1.13	1.17	1.23	1.17	-6%
INR	79.80	87.95	-10%	83.50	85.19	86.28	89.88	86.25	-3%
GBP	0.86	0.88	-2%	0.89	0.92	0.91	0.90	0.85	4%
CNY	7.69	7.82	-2%	7.83	7.98	7.98	8.01	7.72	2%
AUD	1.67	1.56	7%	1.80	1.64	1.64	1.60	1.54	14%
ТНВ	34.46	36.49	-6%	36.08	34.85	36.99	36.77	36.71	-2%
RUB	73.45	89.75	-22%	88.14	78.92	92.16	91.89	89.16	-1%
BRL	4.89	6.59	-35%	5.65	6.11	6.60	6.36	6.77	-20%
NZD	1.74	1.68	3%	1.84	1.75	1.77	1.71	1.68	9%
ZAR	16.87	18.05	-7%	19.73	19.43	19.87	18.01	17.54	11%

Foreign currency translation impact

Q1 2021 (EUR million)

Net sales

EBIT

-46

-5

Please note: Income statement is valued on average rate, balance sheet on closing rate.



Net debt to adjusted EBITDA decreased compared to Q1/2020



Covenant level 3.75

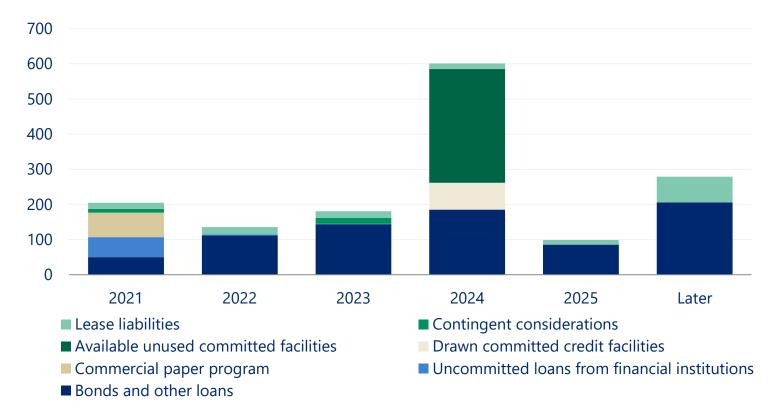


- Net debt/Adj. EBITDA at 1.9
- At the end of Q1 2021:
 - Cash and cash equivalents FUR 272 million
 - Unused committed credit facilities available EUR 323 million
- Net debt EUR 898 million and lease liabilities EUR 160 million



Loan maturities

Debt maturity structure March 31, 2021 (EUR million)

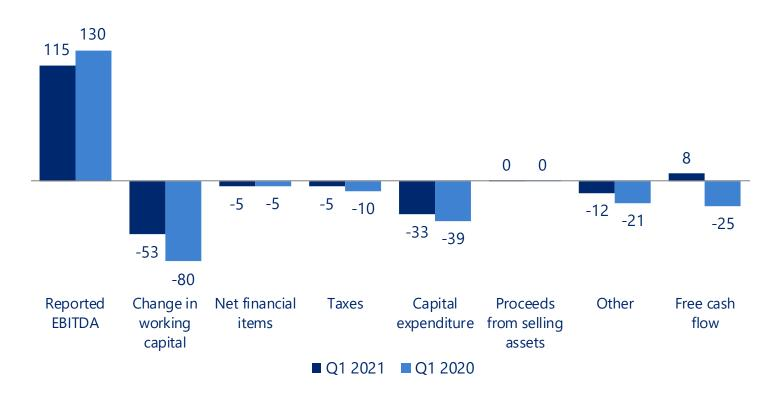


- Average maturity 3.4 years at the end of Q1 2021 (3.2 at the end of Q1 2020)
- Unused committed credit facilities of EUR 323 million maturing in 2022
- New syndicated multicurrency revolving credit facility loan agreement signed in January 2021
 - Size: EUR 400 million
 - **Maturity**: 3 years with two one-year extension options
 - Interest margin: Tied to three sustainability indicators
 - **Reason**: To refinance existing credit facility signed in 2015
 - **Purpose**: For general corporate purposes



Positive free cash flow in a seasonally weak quarter





Cash flow driven by:

- Higher EBITDA margin
 - In comparison period, Laminor gain of ~20 MEUR is recognized as non-cash in 'Other'
- Working capital well managed
 - In comparison period, working capital impacted by COVID-19 through safety inventory
- Lower capex in Q1/2021 (related to timing)
- For free cash flow, the first quarter is seasonally the weakest quarter of the year



Stable financial position

MEUR
Total assets
Operating working capital
Net debt
Equity & non-controlling interest
Gearing
Adjusted ROI ¹

	`
V	lar 2021
	3,746
	570
	898
	1,456
	0.62
	11.7%
	14.9%

Mar 2020
3,824
636
980
1,444
0.68
12.1%
15.0%

- Total assets lower mainly due to negative impact from currencies
- Net debt and gearing decreased
- -> Stable financial position



¹⁾ Excluding IAC.

Progress towards long-term financial ambitions

	2014	2015	2016	2017	2018	2019	2020	Q1 2021	Long-term ambition
Organic growth	6%	4%	4%	3%	5%	6%	-2%	-0%	5+%
Adjusted EBIT margin	7.8%	8.7%	9.4%	9.0%	8.1%	8.6%	9.1%	9.6%	10+%
Net debt/Adj. EBITDA	1.0	1.6	1.8	1.8	2.3	2.0	1.8	1.9	2-3
Dividend payout ratio	47%	40%	40%	42%	50%	47%	47%*		40-50%

- The Board of Directors propose a dividend of EUR 0.92 for fiscal year 2020, in two instalments:
 - First instalment: EUR 0.46 per share, payment date May 3, 2021
 - Second instalment: EUR 0.46 per share, payment date October 8, 2021

FY 2018 figures restated for IFRS 16 impact.



^{*} Dividend for 2020 is a proposal made by the Board of Directors.

Looking forward



Huhtamaki

Outlook 2021

The Group's trading conditions are expected to improve compared to 2020, however with continued volatility in the operating environment. Huhtamaki's diversified product portfolio provides resilience and the Group's good financial position enables addressing profitable growth opportunities.



Short-term risks and uncertainties

The COVID-19 pandemic is a significant short-term risk potentially creating disturbance in the Group's trading conditions and its operating environment, as well as in demand for the Group's products. Volatile raw material and energy prices as well as movements in currency rates are considered to be relevant short-term business risks and uncertainties in the Group's operations. General political, economic and financial market conditions can also have an adverse effect on the implementation of the Group's strategy and on its business performance and earnings.



Gradual recovery with improved profitability

- The gradual recovery in demand for food on-the-go products has continued
- Strong continued demand for fiber packaging and retail tableware
- Significant tension in supply and price of raw materials
- Our transformation journey continues, with focus on improving our competitiveness, innovation and sustainability, for growth



Financial calendar 2021

July 22, 2021

Half-yearly Report

October 21, 2021

Q3 2021 Interim Report



Disclaimer

Information presented herein contains, or may be deemed to contain, forward-looking statements. These statements relate to future events or Huhtamäki Oyj's or its affiliates' ("Huhtamaki") future financial performance, including, but not limited to, strategic plans, potential growth, expected capital expenditure, ability to generate cash flows, liquidity and cost savings that involve known and unknown risks, uncertainties and other factors that may cause Huhtamaki's actual results, performance or achievements to be materially different from those expressed or implied by any forwardlooking statements. By their nature, forward-looking statements involve risks and uncertainties because they relate to events and depend on circumstances that may or may not occur in the future. Such risks and uncertainties include, but are not limited to: (1) general economic conditions such as movements in currency rates, volatile raw material and energy prices and political uncertainties; (2) industry conditions such as demand for Huhtamaki's products, pricing pressures and competitive situation; and (3) Huhtamaki's own operating and other conditions such as the success of manufacturing activities and the achievement of efficiencies therein as well as the success of pending and future acquisitions and restructurings and product innovations. Future results may vary from the results expressed in, or implied by, forward-looking statements, possibly to a material degree. All forward-looking statements made in this presentation are based on information currently available to the management and Huhtamaki assumes no obligation to update or revise any forward-looking statements. Nothing in this presentation constitutes investment advice and this presentation shall not constitute an offer to sell or the solicitation of an offer to buy any securities or otherwise to engage in any investment activity.



For further information, please contact us:

ir@huhtamaki.com/investors

